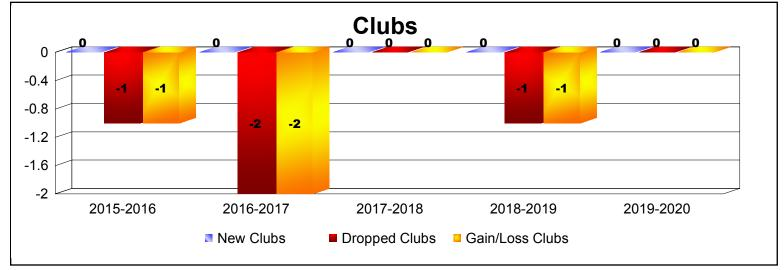
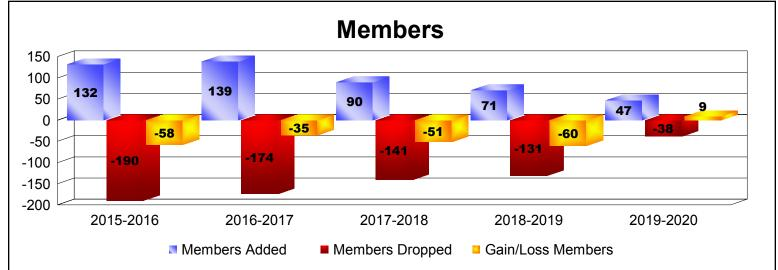
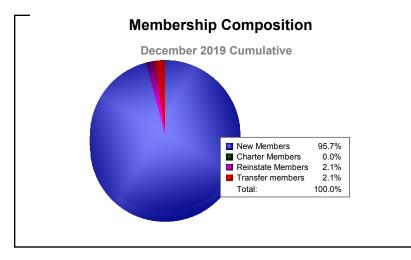
District 8 S

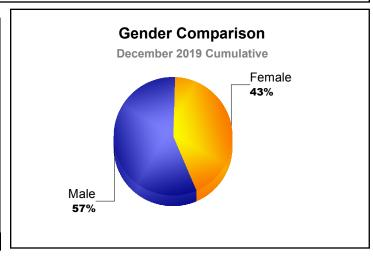
As of December 2019 Cumulative

Year	New Clubs	Dropped Clubs	Gain/ Loss Clubs	New Members	Charter Members	Reinstate Members	Transfer Members	Total Member Added	Total Members Dropped	Gain/ Loss Members
2015-2016	0	-1	-1	117	0	4	11	132	-190	-58
2016-2017	0	-2	-2	128	2	4	5	139	-174	-35
2017-2018	0	0	0	78	3	5	4	90	-141	-51
2018-2019	0	-1	-1	63	2	5	1	71	-131	-60
2019-2020	0	0	0	45	0	1	1	47	-38	9
Average	0	-1	-1	86	1	4	4	96	-135	-39









MBR0065 Page 1 of 1 1/6/2020 4:35:23AM